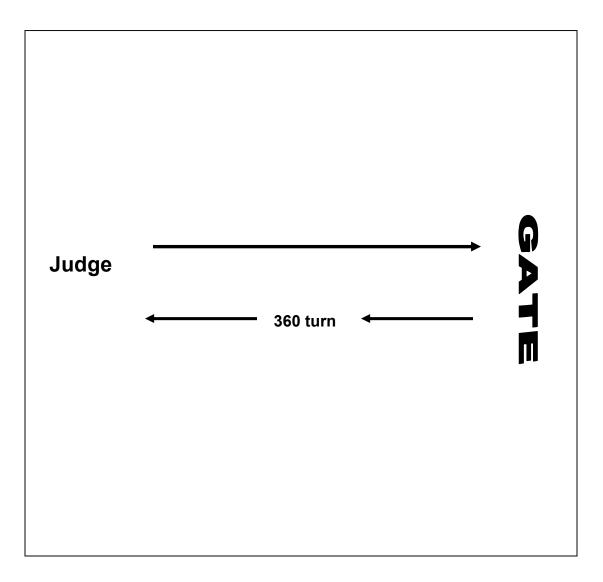
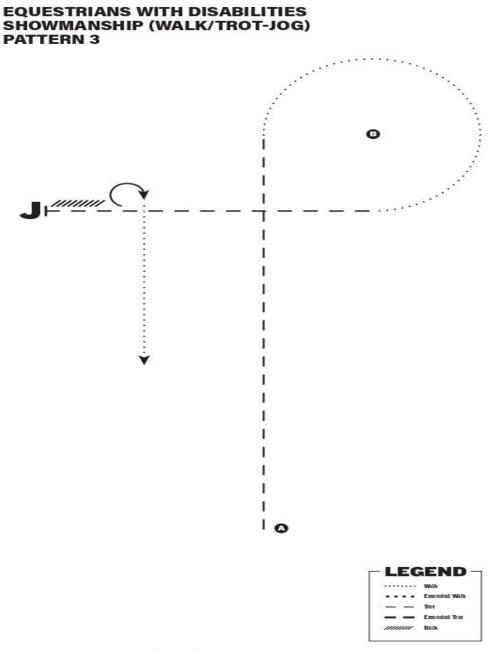
ApHC EWD World Show 2024 Showmanship Walk Only

From Gate, walk halfway to the judge for inspection Perform a 360 degree turn Walk to judge and set up for inspection After inspection turn and walk back to place in line up.





- 1. Be ready at A, trot from A to B
- 2. At B, walk and continue walking three quarters of a circle around B
- 3. When even with B, trot to judge
- 4. At judge, stop, set up
- 5. Inspection
- 6. When dismissed, back approximately one horse length
- 7. Perform a 270° turn and walk away, pattern is complete

Note: Cones should be set in a manner that is the most appropriate for the class, arena and maneuvers.

© 2023 AMERICAN QUARTER HORSE ASSOCIATION

ApHC EWD World Show 2024 Trail Walk

- 1. Start at cone
- 2. Walk to and over poles
- 3. Walk cones
- 4. At last cone, walk right circle
- 5. Walk into box, turn left and walk out of box
- 6. Walk to bridge
- 7. Walk over bridge
- 8. Walk to chute
- 9. Walk into chute, halt and back 4 steps
- 10. Walk out of chute and to cone
- 11. Halt and salute judge

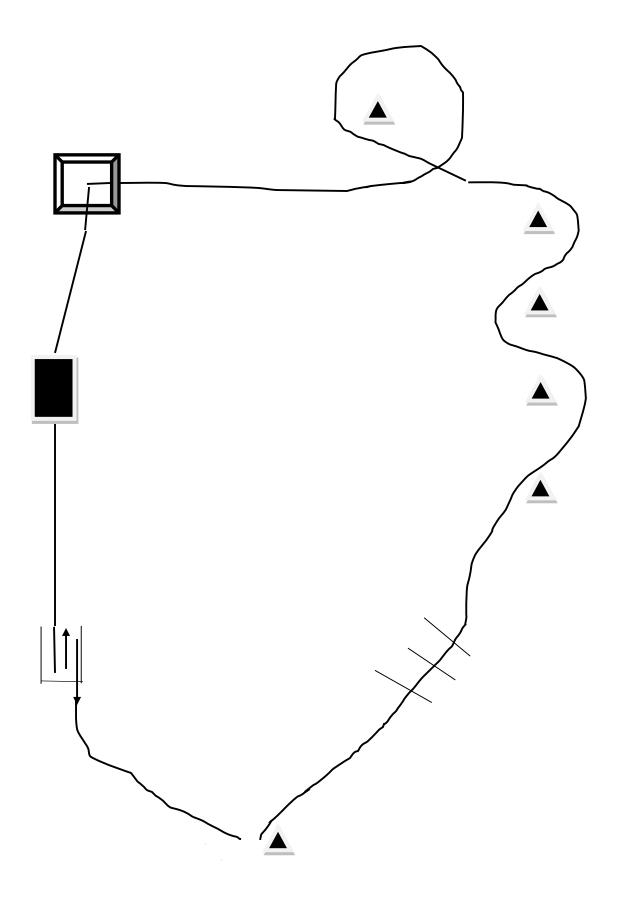
Arena Size: 125 feet x 225 feet (the length of the arena will be reduced by at least 25 feet)

Box-10 feet x 10 feet

Cones-15 feet apart

Poles: will be 10 feet in length

ApHC EWD World Show 2024 Trail Walk



ApHC EWD World Show 2024 Trail Walk/Jog Independent

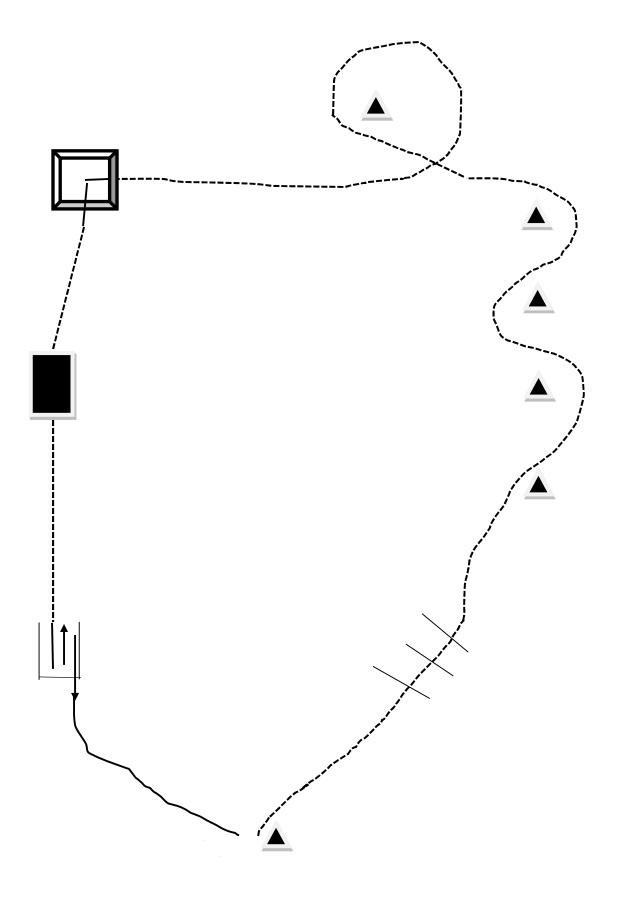
- 1. Start at cone
- 2. Jog/Trot to and over poles
- 3. Jog/Trot cones
- 4. At last cone, jog/trot right circle
- 5. Walk into box, turn left and walk out of box
- 6. Jog/Trot to bridge
- 7. Walk over bridge
- 8. Jog/Trot to chute
- 9. Walk into chute, halt and back 4 steps
- 10. Walk out of chute and to cone
- 11. Halt and salute judge

Arena Size: 125 feet x 225 feet (the length of the arena will be reduced by at least 25 feet)

Box-10 feet x 10 feet

Cones-15 feet apart

Poles: will be 10 feet in length



ApHC EWD World Show 2024 Trail Walk/Jog/Lope

- 1. Start at cone
- 2. Jog/Trot to and over poles
- 3. Jog/Trot cones
- 4. At last cone, lope/canter right circle
- 5. Simple lead change to left lead after circle
- 6. Walk into box, turn left and walk out of box
- 7. Jog/Trot to bridge
- 8. Walk over bridge
- 9. Lope/canter left lead to chute
- 10. Walk into chute, halt and back 4 steps
- 11. Walk out of chute and to cone
- 12. Halt and salute judge

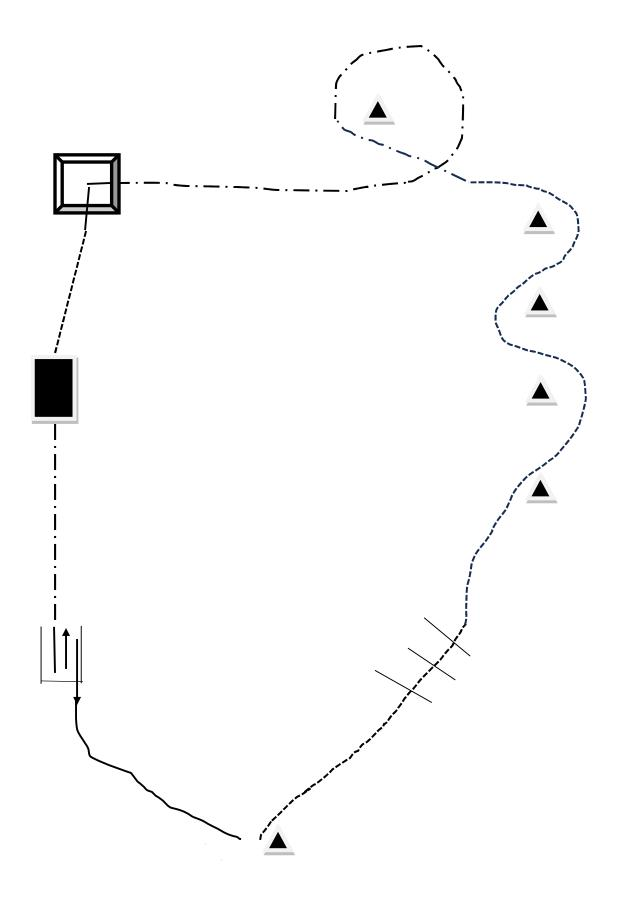
Arena Size: 125 feet x 225 feet (the length of the arena will be reduced by at least 25 feet)

Box-10 feet x 10 feet

Cones-15 feet apart

Poles: will be 10 feet in length

ApHC EWD World Show 2024 Trail Walk/Jog/Lope



ApHC EWD World Show 2024 Trail Walk/Jog Supported

- 1. Start at cone
- 2. Walk to and over poles
- 3. Jog/Trot cones
- 4. At last cone, walk right circle
- 5. Walk into box, turn left and walk out of box
- 6. Jog/Trot to bridge
- 7. Walk over bridge
- 8. Jog/Trot to chute
- 9. Walk into chute, halt and back 4 steps
- 10. Walk out of chute and to cone
- 11. Halt and salute judge

Arena Size: 125 feet x 225 feet (the length of the arena will be reduced by at least 25 feet)

Box-10 feet x 10 feet

Cones-15 feet apart

Poles: will be 10 feet in length



